

#### AMERICA'S FIRST HIGH PERFORMANCE VAULT DOOR

Clients: FBI, CIA & U.S. SECRET SERVICE

Welcome! Sportsman Vaults has been in business over 40 years & has never had a vault door drilled open, pried open or lost to fire. We attribute our perfect track record to our Step-System Doors, 4-Barrel Relockers & 3/4" steel pry-proof frame. Our advanced innovation & 6000 DEGREE CONCRETE FIRE-PROOFING has earned us business with the FBI, CIA, Homeland Security & Secret Service.



"THE INDESTRUCTIBLE FINISH"
CALL US FOR A QUOTE - 800-266-7150



#### **AMERICA'S FIRST HIGH PERFORMANCE VAULT DOOR**



**ARMORY DOOR** 



**PHANTOM DOOR** 



**CROWN DOOR** 



**FEDERALIST DOOR** 



AMERICA'S FIRST HIGH PERFORMANCE VAULT DOOR

# ARMORY VAULT DOOR

#### **BEST VAULT DOOR FOR BUDGET**



80"x30"x8" - \$3795

80"x36"x8" - \$4095

80"x42"x8" - \$4495

**NEW - 6000 Degree Concrete Fireproofing** - 4 x more fire resistant than fire board

- 1 3/4" COMPOSITE DOOR 75 MIN FIRE -Made in USA
- 6000 Degree Concrete Fireproofing -4 x more fire resistant than fire board
- Overall Door Thickness 4 1/2" Total
- 5-Prong Spindle Wheel Removable
- Sargent & Greenleaf Lock Digital Lock Available
- Silver or Gold Pin-Stripe
- Two Relockers Brass-arm & Independent
- Texas Tech Tested Logo
- 1/4" 60 Rockwell Hardplate In Front of Lock
- 14 Bolt Locking System
- Black or Brown Semi-Gloss Paint
- Texas Tech Certified Storm Door
- Lifetime & Fire Warranty
- Bullet-Proof Door & Inward Swing Available



AMERICA'S FIRST HIGH PERFORMANCE VAULT DOOR

# CROWN VAULT DOOR

1ST RESIDENTIAL VAULT DOOR BUILT LIKE A STEP BANK VAULT DOOR





80"x30"x8" - \$4295

80"x36"x8" - \$4795

80"x42"x8" - \$5295

1/2" SOLID STEEL CHEST PLATE 2" STEP DOOR - 2 HOUR FIRE 6000° **CONCRETE FIRE-PROOFING** 

- 2" Step System Door 2 Hour Fire
- Overall Door Thickness 5 1/2" Total
- 3/4" Steel Pry-Resistant Frame Thickest in USA
- 6000 Degree Concrete Fireproofing 4 x more fire resistant than fire board
- Sargent & Greenleaf Lock Digital Lock Available
- Semi Gloss Paint 8 Colors
- Silver or Gold Pin-Stripe
- Texas Tech Certified Storm Door
- 1/2" Hardplate 18 BOLT SYSTEM
- Internal Release Panic Room Handle
- 5-Prong Banker Wheel
- Custom Initials
- 2 Spring-Loaded Relockers
- 2 Palusol® Expand Gaskets
- Bullet-Proof Door & Inward Swing Available



AMERICA'S FIRST HIGH PERFORMANCE VAULT DOOR

# PHANTOM VAULT DOOR

BEST VAULT DOOR FOR SECURITY & FIRE - 1" STEEL CHEST PLATE





80"x30"x8" - \$5395

80"x36"x8" - \$5995

80"x42"x8" - \$6495

**NEW - 6000 Degree Concrete Fireproofing** - 4 x more fire resistant than fire board

- 3" Jig-Saw Door 2.5 Hour Fire
- Overall Door Thickness 6 1/2" Total
- 3/4" Steel Frame Thickest Pry-Resistant
- 6000 Degree Concrete Fireproofing 4 x more fire resistant than fire board
- 2 Palusol® Expand Gaskets
- 3/4" Solid 60rw Hardplate
- Banker Handle
- 8 Custom Colors
- · Silver or Gold Artisan Pin-Striping
- 4 Barrel Relockers No Drill Outs in 36 Yrs.
- Internal Release Panic Room Handle
- 18 Locking Bolt Life Warranty
- Texas Tech Certified Storm Door
- Ballistic Steel & Inward Swing Available



AMERICA'S FIRST HIGH PERFORMANCE VAULT DOOR

## FEDERALIST VAULT DOOR

BEST VAULT DOOR IN COMMERCIAL INDUSTRY - 1" STEEL DOOR



80"x30"x8" - \$7695

80"x36"x8" - \$8795

80"x42"x8" - \$9295

NEW - 6000 Degree Concrete Fireproofing - 4 x more fire resistant than fire board

- 3" Step System Door 2 Hour Fire
- 3/4" Steel Bolt Protectors
- 1" Solid Steel Door USA Steel
- 1" Steel Chest Plate
- 6000 Degree Concrete Fireproofing 4 x more fire resistant than fire board
- 2 Palusol® Expand Gaskets
- 1" 60rw Hardplate
- 5-Prong Banker Handle
- Sargent & Greenleaf Lock Biometric Lock Available
- 8 Custom Colors
- 4 Barrel Relockers 1" x 5" Solid Steel
- Internal Release Panic Room Handle
- 18 Locking Bolt Texas Tech Certified Storm Door
- Life Warranty Lock & Fire
- Ballistic Steel & Inward Swing Available



AMERICA'S FIRST HIGH PERFORMANCE VAULT DOOR

## LOOK & FINISH OPTIONS



SEMI-GLOSS PAINT - STANDARD PAINT CAN BE ORDERED WITH NO PINSTRIPE



SWISS BANK APPEARANCE STAINLESS STEEL VENEER - \$4995



INDESTRUCTIBLE FINISH **DISTRESSED LOOK- \$1995** 




MILITARY VAULT LOOK- NO COST 100 DOOR STYLES - NO COST




AMERICA'S FIRST HIGH PERFORMANCE VAULT DOOR

# COLORS & ACCENTS



Black, Chrome, White **Pinstripe** 



Black, Chrome, Red **Pinstripe** 



Electric Blue & Chrome




Mid-Blue & Chrome



Gray & Chrome #2



White & Black Chrome



Black/Gold



Burgundy, Chrome, White Pinstripe



Shamrock Green & Chrome



AMERICA'S FIRST HIGH PERFORMANCE VAULT DOOR

# INSTALLATION GUIDE

#### First off, It's Easy!

- **Step 1** Build your vault door opening 3/8" taller and wider than your vault door. For example, if you're ordering an 80" x 36" x 8" vault door, your opening should be  $80 \ 3/8$ " tall x  $36 \ 3/8$ " wide x 8" deep.
- **Step 2** When installing your Sportsman vault door make sure your door opening is straight & plumb. If you constructed your vault room with concrete blocks, make sure your cement blocks around door are filled with actual concrete.
- **Step 3** Before you insert your vault door in your opening, squeeze a healthy amount of high-end fireproof coaxing 1" inside your concrete opening.
- **Step 4** Insert your vault into its opening. Make sure it's level. Mark the 12 5/8" holes on your frame onto your concrete. Wiggle the vault door out and drill 12 5/8" lag-bolt sleeves onto your concrete opening.
- **Step 5** Wiggle the vault door back into place, matching up the twelve holes and bolt-in-place.
- **Step 6** Go inside your vault room and inject a healthy amount of fireproof caulking in the space between your rear vault frame and your concrete opening. That's it! Enjoy your vault!

### ALL VAULTS DOORS ARE MADE IN THE USA

Or just call us and we'll walk you through the whole installation process.

CALL: 800-266-7150